


International Report 2023





Foreword

The year 2023 brought significant global challenges, including troubling events in Ukraine and the Middle East and unprecedentedly fast developments in climate change and artificial intelligence. As Austria's largest institution for research and education, we are dedicated to addressing these challenges and actively seeking solutions. Maintaining and expanding international relationships to increase scientific collaboration and mutual understanding among people of different nationalities is a key element of this strategy.

Several successful internationalisation initiatives took place in 2023.

We achieved full membership in the European University Alliance Circle U. in November 2023 and launched an associated Erasmus+ project. Within Circle U., a committed group of scientists and educators, the Circle U. academic chairs, develop innovative research and teaching programmes addressing grand challenges such as climate, democracy, and global health through interdisciplinarity. This aligns perfectly with the strategy of the University of Vienna, and in 2023 we contributed to these efforts by appointing six Circle U. academic chairs.

In the central European network CENTRAL, we concentrated on strengthening ties among the partners, for example with a webinar series on artificial intelligence, designed for both academics and professionals to share their experience and provide best practice examples to create frameworks and strategies for dealing with new technology in the academic world. The series offered expert training opportunities for academic and administrative staff.

After the long stagnation caused by the pandemic, we also resumed and intensified collaboration with our Strategic Partner Universities, with a variety of joint activities and projects in research and in teaching.

And last but not least, in 2023 the University of Vienna achieved its all-time best result in several international university rankings, including position 119 in the Times Higher Education (THE) World University Ranking. Additionally, the THE Student magazine ranked the University of Vienna 11th in a list of the most international universities worldwide. Two new Doctoral Schools were established in 2023, bringing us to a total of 17 Doctoral Schools that draw young talent from across the globe, significantly enhancing our international visibility. With over 30% international students and 50% international staff, the University of Vienna is proud to be an attractive destination for international students and scientists.

Manuela Baccarini Vice-Rector for Research and International Affairs


Table of Contents

Foreword		
Facts and Figur	es at a Glance	
Internation	al Profile of the University of Vienna	
Partner Uni	iversities at University-wide Level (outside Europe)	
Partner Uni	iversities for Erasmus+ Student Mobility	8
	nd Figures: h the International Office 2023 Internationalisation Activities at the University of Vienna	10
Degree-see	king Students	12
Figure 1a+b Figure 2	Active students at the University of Vienna by country of origin Doctoral students (incl. PhD) Doctoral Schools at the University of Vienna	13 14 15
Figure 3	Master's programmes in English univie: summer/winter schools Postgraduate Center: continuing education programmes	16 16 17

Credit Mobi	lity	
Figure 4a+b	Graduates of the University of Vienna with stays abroad	18/19
Figure 5a+b	Erasmus+ student mobility	20
Figure 6	Erasmus+ traineeships	21
Figure 7a+b	Non-EU Student Exchange Program	22 /23
Figure 8	Short Term Grants Abroad ("KWA-Programme")	23
Teaching ar	nd Staff	24
Figure 9	Composition of academic staff	24
Figure 10	Appointments from abroad	24
Figure 11	Erasmus+ teaching mobility	
Partnership	IS	
Figure 12	Number of partner universities by continent	
Research		27
Figure 13	Internationally funded research projects	27
Figure 14a+b	International co-publications	28
Imprint		



Facts and Figures at a Glance International Profile of the University of Vienna



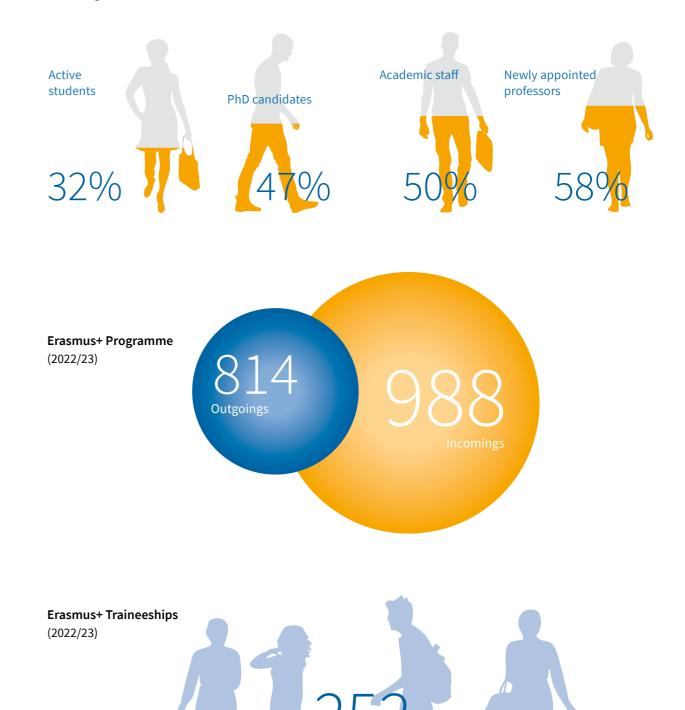
Top University

The University of Vienna is the best ranked university in Austria and numbers among the world's best 120 universities according to the THE World University Ranking 2024.



International Students and Staff

Percentages of students (2021/22) and PhDs/staff (2022/23) from abroad



Outgoings

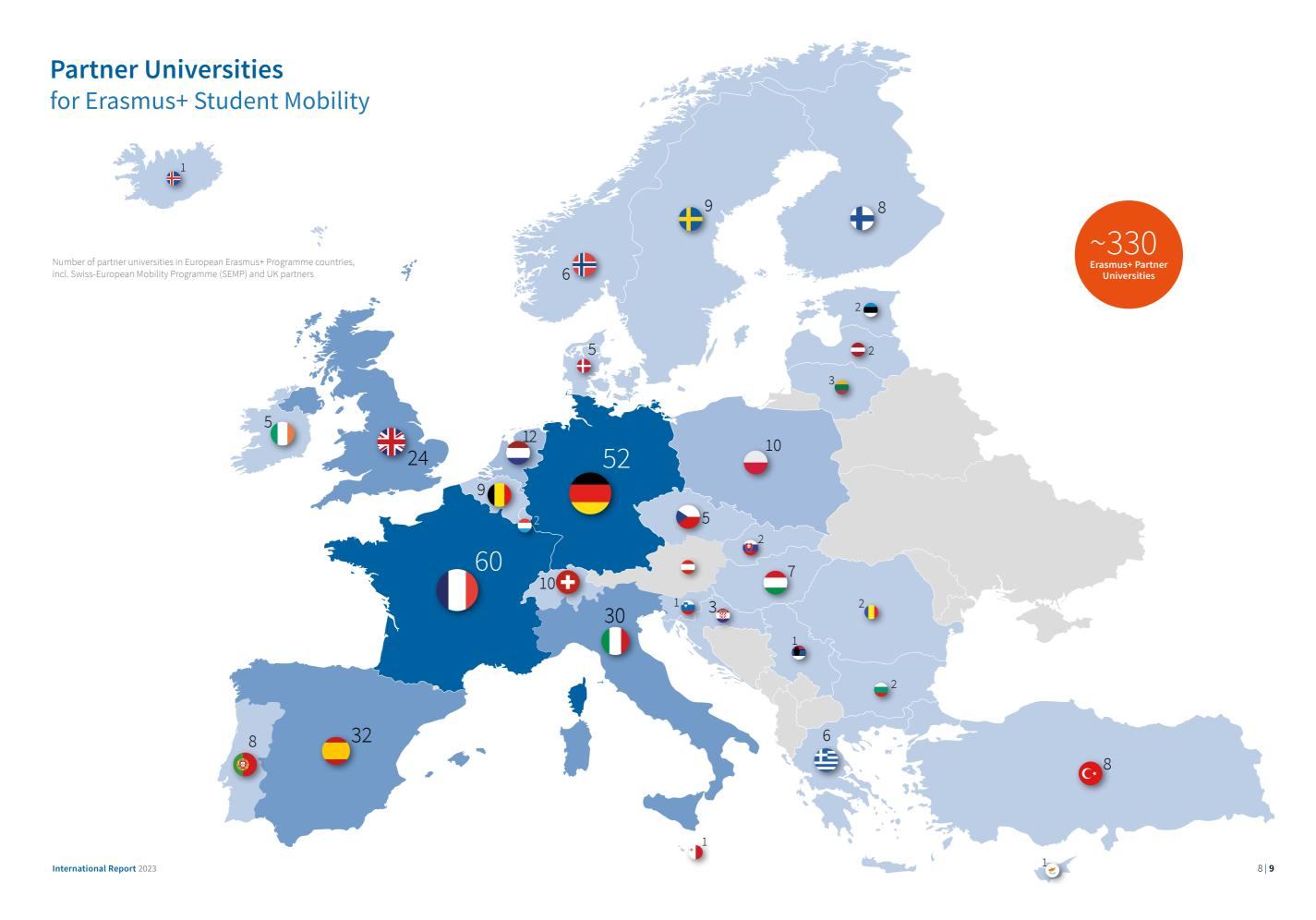
Excellence in Research: ERC Grants and Nobel Prize

Since 2007, the European Research Council has awarded 127 prestigious ERC Grants to researchers at the University of Vienna for research projects with a high potential for innovation. In 2022, the Nobel Prize in Physics was awarded to quantum physicist **Anton Zeilinger,** Emeritus Professor at the University of Vienna.



Partner Universities outside Europe/EU at University-wide Level

The Chinese University of Hong Kong* Université Saint-Joseph de Beyrouth* City University of Hong Kong* Reporting date: September 2023 Renmin University of China, Peking* China University of Political Science and Law (CUPL), Peking* Lomonosov Moscow State University* Countries with partner universities of the University of Vienna Peking University Russian State University for the Humanities, Moscow* * Strategic Partnerships (5) Financial University under the Government Nankai University, Tianjin* * Partner universities at university-wide level (90 worldwide) of the Russian Federation, Moscow* * Erasmus+ International Mobility (14 worldwide) Kuban State University, Krasnodar* Fudan University, Shanghai ** Linguistic University of Nizhny Novgorod* National Taiwan University, Taipeh* National Chengchi University, Taipeh* **University of Chicago** Seoul National University* Yonsei University, Seoul* Korea University, Seoul* Dongguk University, Seoul* Sungshin University, Seoul* Sungkyunkwan University, Seoul* Ivan Franko National University of Lviv** University of Toronto* National University of Mongolia, Ulaanbataa Kyushu University, Fukuoka* Carleton University, Ottawa* Ivane Javakhishvili Tbilisi University of Ottawa* State University* Osaka University* Ilia State University Momoyama Gakuin University, Osaka Université de Montréal* Tbilisi Concordia University, Montréal* Kanazawa University* University of Washington, Seattle* Kyoto University *** University of Tehran⁴ University of Illinois at Trinity College, Hartford* Tohoku University, Sendai* Urbana-Champaign* Washington & Jefferson College* Waseda University, Tokyo* Stanford University* Hitotsubashi University, Tokyo* New York University, New York City* Tokyo Metropolitan University* Meiji University, Tokyo* Tokyo University of Foreign Studies* Georgetown University, Washington D.C.* University of Maryland, College Park* Yokohama City University* Duke University, Durham* Universidad Nacional Autónoma Taras Shevchenko National National Yang Ming Chiao Tung University, Hsinchu* de México, Mexico City* University of Kyiv** University of South Carolina, Columbia* National Technical University Chulalongkorn University, Bangkok* of Ukraine, Kyiv Universidad de La Habana, Havana** University of Tirana* University of Delhi Singapore Management University* Moi University, Eldoret^{*} University of Dar es Salaam* Gadjah Mada University, Yogyakarta* University of Queensland, Brisbane* Queensland University of Technology, Brisbane³ Universidade Federal Fluminense, Niterói* University of Pretoria* University of Western Australia, Perth Universidade Federal do Rio de Janeiro* University of Sydney* excl. Erasmus+ programme countries Universidad de Chile, Santiago* Universidade de São Paulo* Macquarie University, Sydney* incl. partner universities of Erasmus+ Universidade Estadual de Campinas* International Mobility University of Mauritius, Moka* University of Melbourne* . Monash University, Melbourne* Universidade Federal de Santa Catarina, Partnerships with Russian universities are Florianópolis* Australian National University, Canberra* suspended due to the war in Ukraine



Beyond Facts and Figures: Highlights from the International Office 2023

The International Office of the University of Vienna focused on several key areas of the university's internationalisation strategy in 2023: the European University Alliance Circle U., the CENTRAL Network, and the Strategic Partnerships. Moreover, the International Office was delighted to welcome guests from European and international partner universities to UNIVIE's first university-wide Erasmus+ Staff Training Days since the pandemic, hosting 54 international participants from 35 universities in 19 countries (mainly EU). Five service units of the University of Vienna offered a total of seven thematic tracks for university professionals.



Circle U.

After joining the European University Alliance Circle U. in late 2021 as an associated partner, the University of Vienna became a full member of the Alliance in November 2023. This offers the opportunity to develop an unprecedented level of cooperation in the field of education, research and innovation with the partner universities in the Alliance – Aarhus University, Humboldt-Universität zu Berlin, Université Paris Cité, University of Belgrade, UCLouvain, University of Oslo, King's College London and the University of Pisa.

In November 2023, UNIVIE nominated six Academic Chairs for Circle U.'s key topics: Kerstin Krellenberg (Climate), Fabio Wolkenstein (Democracy), Peter Gröpel and Jürgen König (Global Health), Ute Smit (Multilingualism), and Marco Masia (Innovation & Entrepreneurship). Circle U. Academic Chairs work together in different interdisciplinary topics to foster innovative teaching and research activities. Throughout the year, academics and students collaborated with other Circle U. partners in seed-funding initiatives and attended scientific events, such as the Climate Change and Water seminar in Berlin (June 2023). In June, UNIVIE hosted a two-day seminar on Democracy & Finance. Students from the University of Vienna took part in four interdisciplinary Summer Schools 2023 and in the Circle U. Sustainable Change-Makers Programme and contributed to the establishment of the Circle U. Female Founder network. Staff from service units and faculties also took advantage of training opportunities, such as the Aarhus staff week in May or the Early Career Researchers Forum "The art of creating space" (October 2023, Paris).



CENTRAL Network

The CENTRAL Network, currently coordinated by the University of Vienna, continued to make excellent progress in creating ties among the five CENTRAL universities (Charles University, ELTE in Budapest, Humboldt University Berlin, University of Vienna, University of Warsaw). Apart from the annual funding provided for eight workshops focusing on cultural-historical and political topics, the network curated a webinar series on topics relating to artificial intelligence. With Chat GPT all over the news, the webinars were an opportunity for academics and professionals to share their experience and provide best practice examples to create frameworks for dealing with new technology in the academic world. The programme was aligned with the CENTRAL Network's aim to react to current topics quickly and contributed to CENTRAL's wider missions by bringing together experts in a hub of knowledge, as well as providing training opportunities for academic and administrative staff.

In October 2023, the CENTRAL Sports Event with workshops, lectures, and panel discussions on topics relating to health and fitness took place in Prague. In the run-up, the online event "RUN and WALK with CENTRAL" took place, with participants from all CENTRAL universities recording their runs in an app and covering 2,558 km. This event represents CENTRAL's largest collaborative project so far.

Strategic Partnerships

Within the framework of its Strategic Partnerships, the University of Vienna has intensified its cooperation with five international top universities - Fudan University and Peking University (China), Hebrew University of Jerusalem (Israel), Kyoto University (Japan), and the University of Chicago (USA) - in 2023. The University of Vienna and the Strategic Partners provide targeted funding for activities deepening the cooperation, thus promoting academic collaborations such as a joint symposium between the University of Vienna and the University of Chicago on "Portraiture - Likeness and Individuality in the Premodern World" in partnership with the Kunsthistorisches Museum Wien, or a "Joint Workshop on the Organic Chemistry of Sulfur" with Kyoto University. In 2023, the Chicago - Vienna International Grant Program awarded funding to nine joint projects (up to USD 12,000), while the Kyoto University - University of Vienna Joint Grant Program 2023 funded seven projects (up to EUR 8,000). As part of the cooperation with the Hebrew University of Jerusalem, a Joint Research Project was funded (EUR 30,000), and three grants were awarded within the Joint Seminar funding programme 2023 (EUR 4,000 each). Five Mobility Fellowships were awarded for research stays in China, Japan, and the USA.



Photos: © University of Vienna (1–3) © Charles University © Johannes Hloch 2023

Key Figures for Internationalisation Activities at the University of Vienna

Since 2008 internationalisation at the University of Vienna has been measured by a set of indicators relating to the areas of study and teaching, staff and research. The figures given are an attempt to quantify central aspects of internationalisation in these areas and to permit an annual comparison of the development of internationalisation activities.

Degree-seeking Students

Active students at the University of Vienna by country of origin

(Academic year 2021/22)

This important indicator measures the share of non-Austrian students in order to determine how attractive the University of Vienna is for international students as a place of education and research. International students constitute 32% of all active students (> 16 ECTS), a slight increase compared to the previous year (2020/21: 30%), see figure 1b.

A Bachelor's, diploma or Master's programme is considered active if the student has acquired at least 16 ECTS credits in the respective academic year. A student may be enrolled in more than one active programme during the applicable academic year. Doctoral students are not included in these figures.

Students at the University of Vienna come from more than 120 countries. 90% of all active foreign students are from Europe, 6% from Asia, about 1% each from North and Latin America and Africa, and a handful of students from Australia/Oceania. The majority (55%) are from neighbouring countries. German students make up 40% of foreign students, while students from the Western Balkans account for almost 10%.

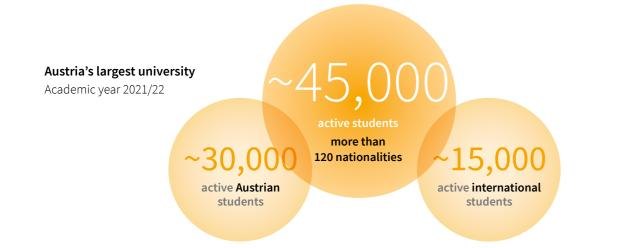


Figure 1a

Country	Active students (> 16 ECTS) ¹
Germany	5,868
Italy	1,060
Hungary	559
Russian Federation	545
Ukraine	516
Serbia	417
Luxembourg	388
Bulgaria	387
Croatia	380
Bosnia and Herzegovina	371
Turkey	353
Poland	319
Slovakia	287
Romania	268
Czech Republic	155
France	155
Iran	152
Spain	142
Switzerland	141
Kazakhstan	130
United States of America	126
Greece	105
Syria	102
China	95
United Kingdom	88
Netherlands	78

Country	Active students (> 16 ECTS) ¹
Slovenia	75
Belgium	65
Albania	58
Kosovo	56
Georgia	54
Belarus	50
Ireland	47
Finland	47
South Korea	44
Mongolia	43
North Macedonia	41
India	39
Colombia	39
Portugal	35
Uzbekistan	34
Egypt	34
Mexico	33
Afghanistan	32
Montenegro	31
Brazil	29
Japan	29
other countries	541
Active international students	14,654
Austria	31,008
TOTAL (2021/22)	45,662

1 Definition of active students: please refer to page 12.

Figure 1b

Source: Reporting System of the University of Vienna

Active international students in % of all active students academic years 2018/19–2021/22

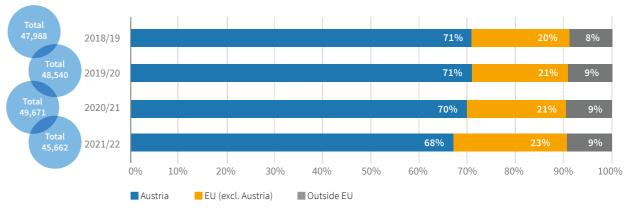


Figure 2

Doctoral students	Academic year 2022/23 total figures	Doctoral
Germany	687	Portugal
Italy	221	Canada
China	115	Kosovo
India	81	Thailand
Iran	75	Sweden
United States of America	66	South Ko
Russian Federation	63	Luxembo
Hungary	53	Banglade
Croatia	51	Chile
Spain	51	Australia
Turkey	49	Taiwan
France	46	Nigeria
Switzerland	42	Philippin
Slovakia	39	Ireland
Poland	39	Vietnam
Greece	38	Ecuador
Romania	37	Belgium
United Kingdom	37	Nepal
Serbia	33	Kazakhst
Pakistan	28	North Ma
Czech Republic	28	Estonia
Ukraine	27	Belarus
Bosnia and Herzegovina	26	Lithuania
Mexico	26	Liechten
Netherlands	24	Cuba
Bulgaria	22	other cou
Slovenia	20	Internati
Japan	20	students
Indonesia	18	Austria
Egypt	17	TOTAL 20
Brazil	16	Internati
A 1 1 1	14	students

Doctoral students	2022/23 total figures
Portugal	14
Canada	14
Kosovo	14
Thailand	14
Sweden	13
South Korea	12
Luxembourg	11
Bangladesh	10
Chile	10
Australia	10
Taiwan	9
Nigeria	9
Philippines	9
Ireland	9
Vietnam	9
Ecuador	8
Belgium	7
Nepal	6
Kazakhstan	6
North Macedonia	5
Estonia	5
Belarus	5
Lithuania	5
Liechtenstein	5
Cuba	5
other countries	122
International doctoral students 2022/23	2,456
Austria	2,819
TOTAL 2022/23	5,275
International doctoral students 2021/22	2,352

students

Academic year

5,239

Source: Reporting System of the University of Vienna

Colombia



In 2022/23, we had in total 5,275 doctoral students (including students from outside doctoral schools), of which 47% come from abroad (see figure 2). Every year we have around 830 newly admitted doctoral students, who are selected through a quality based admission procedure.

14

TOTAL 2021/22

Doctoral Schools at the University of Vienna

Training the next generation of researchers and supporting young talent to become independent and internationally competitive is a central mission of the University of Vienna. At present, the university hosts 17 doctoral schools that offer early-stage researchers the opportunity to participate in cutting-edge research within structured programmes. These doctoral schools attract young talent from all over the world. In total, we currently have 2,695 doctoral students in the schools.

PhD candidates benefit from excellent hosting conditions, e.g. quality team supervision and funding opportunities. This enables them to carry out excellent research and prepares them for a wide range of careers and responsibilities.



Lonneke Delpeut Doctoral candidate Vienna Doctoral School of Historical and Cultural Studies

"The doctoral school is able to provide us with exactly everything we need, from whiteboards to courses that help us in writing our dissertation. The general atmosphere among the pre-docs is very amicable and supportive, which is a really nice environment to be in."

Photo: © Frederik Rogner

Doctoral Schools at the University of Vienna

- Advanced Research School in Law and Jurisprudence
- Vienna Doctoral School of Historical and Cultural Studies
- Vienna Doctoral School of Philosophy
- Vienna Doctoral School of Social Sciences
- UniVie Doctoral School Computer Science
- Vienna Doctoral School in Physics
- Vienna Doctoral School in Chemistry
- Vienna International School of Earth and Space Sciences
- Vienna School of Mathematics | Joint Doctoral School with TU Wien
- Doctoral School in Microbiology and Environmental Science
- Vienna Doctoral School of Ecology and Evolution
- Vienna Doctoral School of Pharmaceutical, Nutritional and Sport Sciences
- Vienna BioCenter PhD Program | Joint Doctoral School with the Medical University of Vienna
- Vienna Doctoral School in Cognition, Behavior, and Neuroscience — from Biology to Psychology and the Humanities (CoBeNe)
- Vienna Doctoral School of Theology and Research on Religion
- Vienna Doctoral School in Education
- Oskar Morgenstern Doctoral School

doktorat.univie.ac.at/doktoratunivie/ doctoral-schools/

Michal Vyvlecka

Doctoral candidate Vienna Doctoral School in Physics

"The system of doctoral schools motivates PhD candidates to build a strong network between each other. Discussions between students across fields always push me to think about my research outside of the narrow perspective of my specialisation, which has already resulted in a few unique research projects."

Photo: © Michal Vyvlecka

Master's programmes in English

Figure 3

Of the 113 master's programmes at the University of Vienna, 35 can be studied entirely in English (= 31%). English-language master's programmes are not only attractive to international students, but also prepare the university's students for an international working environment in business and science.



univie: summer/winter schools

univie: summer/winter schools are short programmes (one to four weeks) offered during the lecture-free periods in February and from July to September. They are open to international and local students, with a focus on those studying towards a master's or doctoral degree. With the exception of the bilateral language schools, all programmes are offered in English.

univie: summer/winter schools are based on faculty initiatives and faculty research interests, while a certification process carried out by the International Office ensures that the short programmes meet the university's quality standards.

In the academic year 2022/23, two univie: winter schools and 13 univie: summer schools took place (five short programmes in the humanities/social sciences, one in natural sciences, and seven bilateral language schools). The majority of participants were international students (~60%). Eight schools were held in Austria and seven abroad. All univie: summer/winter schools are back to an on-campus setting with hybrid options available for some schools.

international.univie.ac.at/en/ summer-and-winter-schools/

Postgraduate Center: continuing education programmes

Apart from bachelor's, master's and doctoral programmes, the University of Vienna also offers a broad range of professional education programmes including continuing education master's programmes and certificate courses. The Postgraduate Center is the university's competence centre for professional continuing education and lifelong learning. Its aim is to support people on their personal educational and career paths. It offers programmes in the fields of education and social care, health and natural sciences, international affairs and business, communication and media, and law.

Most of the continuing education programmes can be completed in a part-time and hybrid format. Participants can choose from over 70 programmes. All programmes are research-based, interdisciplinary, high-quality, international and practice-oriented. A small-group setting enhances the practice-oriented teaching methods. In addition to theoretical, practical and skill-improving learning, participants build a personal network in their future field of work. Currently more than 2,500 students attend a professional education programme at the University of Vienna. 26% of them are from abroad.

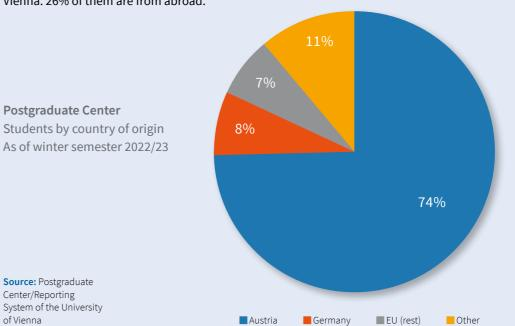
Source: Postgraduate Center/Reporting

of Vienna

The continuing education programmes also offer opportunities for exchange stays abroad: For example, students of the master's programme "European and

International Business Law" (LL.M) have the opportunity to participate in a student exchange with Stanford Law School or Santa Clara Law School in Silicon Valley, California. Furthermore, the Postgraduate Center offers extension lectures and workshops free of charge as open learning formats. They are a contribution of the University of Vienna to our knowledge society and successful lifelong learning.

postgraduatecenter.at/en/



Photos: © derknopfdr

Credit Mobility

Credit mobility can be defined as a limited period of study or traineeship abroad (in the framework of on-going studies at a home institution) for the purpose of gaining credits. After the mobility phase, students return to their "home institution" to complete their studies.

Graduates of the University of Vienna 2020/21 with stays abroad during their studies

In a survey, Statistics Austria asked all 10,200 students who graduated in the academic year 2020/21 whether they had studied abroad during their studies. 1,272 (13%) had spent time abroad during their studies. This represents a further decrease in the percentage of graduates with experience abroad during their studies (2019/20: 15%), see figure 4a.

The pandemic-related global travel restrictions that began in spring 2020 presumably play a significant role in the renewed decline in this key figure. Furthermore, the numbers of semester mobilities in the Erasmus+ programme, by far the largest mobility programme in Europe, have been declining internationally for some time. This is also the case at the University of Vienna. The Erasmus+ programme is counteracting this trend by developing short mobility programmes, in some cases in combination with virtual components (e.g. Blended Intensive Programmes, see page 19).

	Graduates of the Universiduring their studies², bro	2		2	
		Stays abroad during their studies	No experience abroad	Graduates with stays abroad in % of all graduates with stays	Graduates with stays abroad in % of the graduates in this discipline
	Natural sciences	275	2,794	22%	9%
2 Statistics Austria poll pursuant to UHSTAT 2	Social sciences (incl. Law)	295	1,277	23%	19%
3 System of disciplines	Humanities (incl. Theology)	697	4,286	55%	14%
according to the ÖSTAT classification	Technical sciences	6	96	0.5%	6%
	TOTAL 2020/21	1,272	8,453	100%	13%
	TOTAL 2019/20	1,475	8,480	100%	15%

Source: Statistics Austria survey; calculation: International Office

*response rate: 95.3 % (9,725 questionnaires were returned) *percentages do not necessarily add up to 100 % due to rounding

With regard to the number of graduates from the various disciplines, graduates of social sciences and humanities were the most mobile. Although the social sciences registered a slight increase in total numbers, percentage wise there has been a decline in mobility in all disciplines compared to the previous year.

Graduates of the University of Vienna 2020/21 with stays abroad during their studies⁴, broken down by stage of studies

Figure 4b

		Stays abroad during their studies	No experience abroad	Graduate: with stay: abroad in %
	Bachelor	518	5,228	9%
	Master	418	2,065	17 %
	Diploma (pre-Bologna)	269	938	22 %
tria poll	Doctoral Degree	67	222	23 %
IHSTAT 2	TOTAL 2020/21	1,272	8,453	13%
	TOTAL 2019/20	1,475	8,453	15%

Source: Statistics Austria survey; calculation: International Office

4 Statistics Austr pursuant to UH

> *response rate: 95.3 % (9,725 questionnaires were returned) *percentages do not necessarily add up to 100 % due to rounding

The stage of studies and the type of curricula significantly influence the probability of a stay abroad. Generally speaking, it can be observed that a higher percentage of graduates from diploma, Master's and doctoral programmes complete a stay abroad than graduates from Bachelor's programmes, see figure 4b. This can easily be explained by tighter curricula at Bachelor's level and the students' ambitions to complete their studies within the shortest possible time.

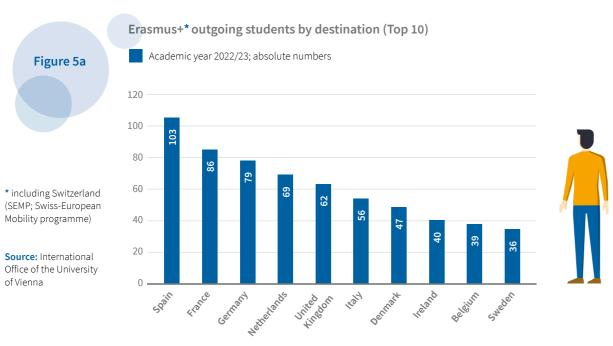
Erasmus+ student mobility



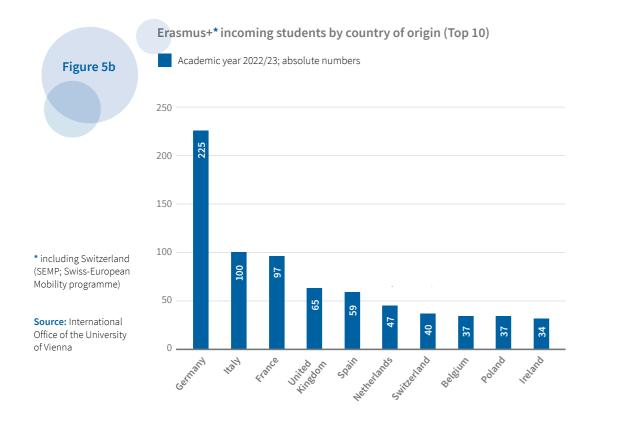
The university offers several mobility programmes for students that allow them to spend one or two semesters at a partner university. The best-known programme is the Erasmus+ Student Mobility Programme (for periods of study abroad in Europe). In recent years, the University of Vienna has been among the top European universities in terms of numbers of outgoing and incoming students within this programme. Mobility numbers for student exchange within Europe are mostly back to pre-pandemic levels. The total number of outgoing students increased slightly from 792 (in 2021/22) to 814 (in 2022/23). The number of incoming students also shows a slight increase to a total of 988 (in 2022/23) compared to 966 (in 2021/22).

Blended Intensive Programmes ("BIPs")

The new Erasmus+ programme generation (2021–2027) includes opportunities for blended mobility, e.g. the new Blended Intensive Programmes (BIPs). These initiatives have greatly profited from the breadth of experience gained during the pandemic in terms of distance learning. In the academic year 2022/23 the University of Vienna participated in seven such BIPs in different disciplines with more than 50 outgoing students to partner universities in Germany, France, Italy, Poland and Belgium. We expect that virtual mobility, especially blended mobility with online and face to-face phases at a host university, will continue to increase in the wake of the pandemic.



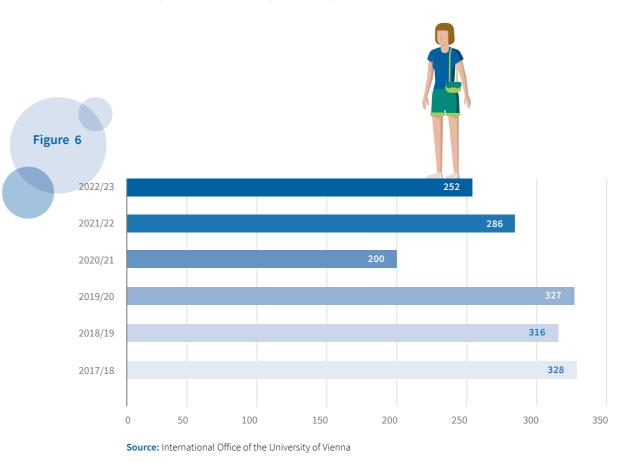
814 students of the University of Vienna benefitted from an Erasmus+ stay abroad in 2022/23. The most popular destinations in the Erasmus+ Student Mobility Programme are Spain, France, Germany and the Netherlands; these countries account for over 40% of all outgoing students see figure 5a.



988 international students studied at the University of Vienna under the Erasmus+ Student Mobility Programme in 2022/23. The top 5 countries remain unchanged: Germany, Italy, France, the UK and Spain. 55% of all incoming Erasmus+ students come from these five countries, see figure 5b.

Erasmus+ traineeships

Within the Erasmus+ programme, students of the University of Vienna can also apply for a scholarship for a self-organised traineeship relevant to their studies in one of the European countries which participate in the Erasmus+ programme. The constant popularity of this programme can be explained by its flexibility: applications are possible all year long (no application deadlines), the time required for processing applications is short, and students can choose how long their traineeship will be (at least 2 months). After seeing a significant drop in application numbers in 2020/21 due to the Covid-19 pandemic, the number of submitted applications for Erasmus+ traineeships has seen a substantial increase over the past two years. However, current numbers still lag behind pre-pandemic levels, see figure 6. Germany continues to be the most popular destination, where almost one third of all internships were carried out. Spain and France complete the top 3.



Non-EU Student Exchange Program

An important element of the University of Vienna's mobility programmes is the Non-EU Student Exchange Program. This scheme has supported student exchange since 1992 with universities outside of the EU. With 159 students of the University of Vienna spending time overseas in the academic year 2022/23, the numbers of outgoing exchanges within this programme reached pre-pandemic levels (2019/20: 151), whereas 198 incoming students studied at the University of Vienna under this programme (pre-pandemic level: 2019/20: 234), see figures 7a and 7b.

The most popular destinations are Asia and North America, which account for 66% of all outgoing students within the Non-EU Exchange Program. Exchange to Australia has fully resumed and ranks among the top 3 destinations again. We were also able to welcome numerous incoming students from Australia. However, particularly exchanges with China remained impacted by travel restrictions in the wake of the pandemic. Furthermore, the war in Ukraine caused the suspension of exchanges with Russia and affected student exchange with Ukraine itself.



of Vienna

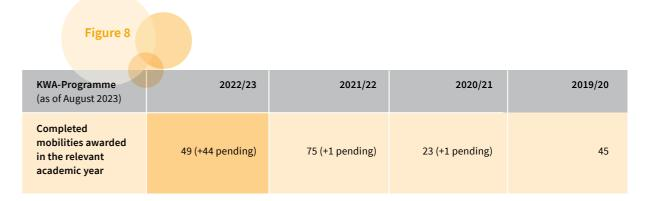
Figure 7b Non-EU incoming students % of total number of 2022/2023 Non-EU incoming students North America 83 42% 69 Asia 35% Australia 38 19% Latin America 8 4% Russia* 0 0% 0% Africa 0 Source: International Europe (Ukraine) 0 0% Office of the University TOTAL (2021/22:98) 198 100%

Non-EU incoming students by origin

* Exchanges with Russia are currently suspended due to the Russian invasion of Ukraine.

Short Term Grants Abroad ("KWA-Programme")

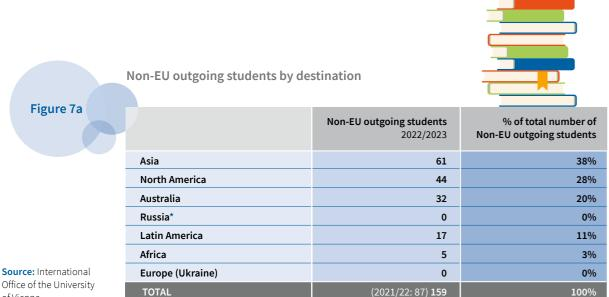
The KWA-Programme (short-term grants abroad) provides funding for Master's and PhD students if they need to conduct research (e.g. laboratory work, field studies, research in archives, libraries, academic collections, etc.) outside Austria as part of their diploma/ master's thesis or dissertation (duration: between 2 weeks and 3 months).



Source: International Office of the University of Vienna

In the academic year 2022/23, 93 students of the University of Vienna were awarded a KWA grant to conduct research abroad for their final thesis. This represents an increase of approximately 18% compared to the academic year 2021/22, where research stays with the KWA programme had already returned to the original level after the pandemicrelated decline. Of the 93 scholarships awarded in the current academic year, 49 are already completed and 44 are still pending, see figure 8.

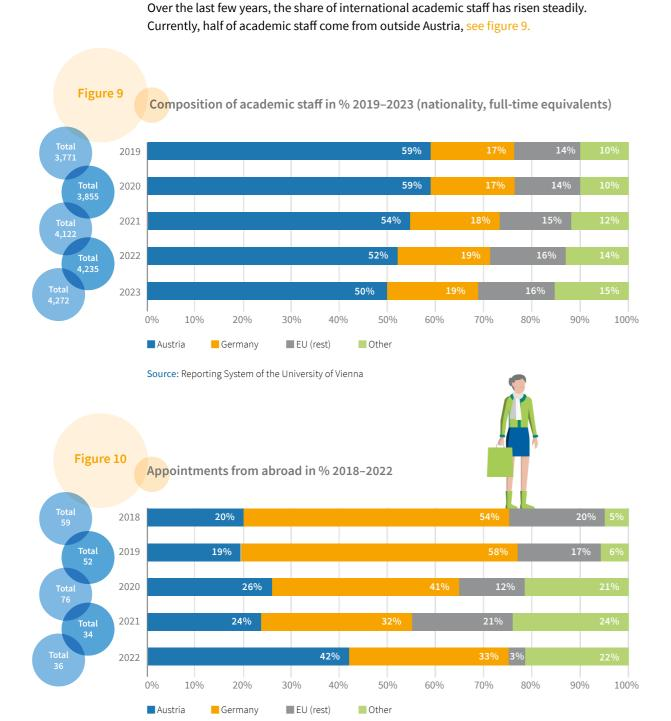
Students conducted research through the KWA programme in 40 different countries in the academic year 2022/23, most of them in the United Kingdom (15), Germany (11) and the United States (8).



Office of the University of Vienna

* Exchanges with Russia are currently suspended due to the Russian invasion of Ukraine.

Teaching and Staff

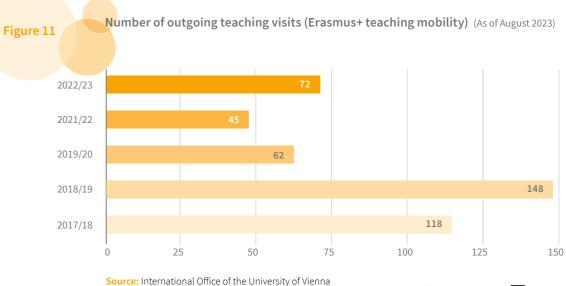


Source: Intellectual Capital Report of the University of Vienna 2022, Indicator 1.A.2, without Appointments pursuant to § 99 section 4 UG

58% of the professors appointed in 2022 were appointed from universities or other institutions abroad, clearly demonstrating that, in this regard, the University of Vienna has achieved its goal of becoming attractive to international academics. Over a third of all appointments were from EU countries other than Austria (with a significant emphasis on Germany) and 22% were from outside the EU, see figure 10.

Erasmus+ teaching mobility

Erasmus+ teaching mobility is one of the core mobility schemes in the Erasmus+ programme. It offers short term teaching visits for the University of Vienna's teaching staff to Erasmus+ universities in the EU. After the slump during the pandemic, interest in the programme has noticeably increased again. However, mobility numbers remain well below pre-pandemic levels. A total of 72 teaching mobilities were carried out in 2022/23 (~ half of mobilities carried out in 2018/19).



Source: International Office of the University of Vienna * teaching staff mobility was not possible in 2020/21 due to the pandemic



Partnerships

Currently, the University of Vienna has a set of 89 partners at university-wide level, see figure 12. Bilateral university-wide partners include the five strategic partner universities: the Hebrew University of Jerusalem, the University of Chicago, Peking University, Fudan University and Kyoto University. Further partners outside Europe include, among others: Stanford University, Australian National University, University of Toronto and Seoul National University.

Figure 12

Source: International

Office of the University

of Vienna

	Partners at university-wide level	Erasmus+ partners for student mobility (incl. international mobility)
Africa	2	2
Asia	33	4
Australia	8	0
Europe (incl. Russia*)	21	335
Latin America	8	2
North America	17	0
TOTAL	89	343

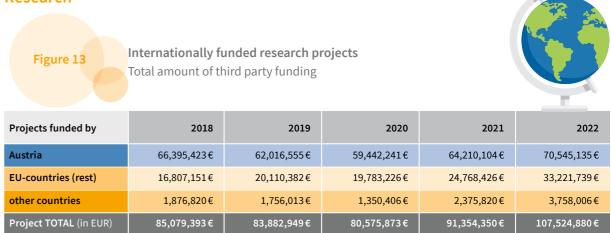
* partnerships with Russian universities are suspended due to the war in Ukraine

The University of Vienna follows an internationalisation strategy which involves developing only a limited number of partnerships, but ensuring that these are of high impact. At university-wide level, the University of Vienna strives for cooperation with top-class universities in Asia, North America, Australia and Europe. In addition to the academic reputation of the partner university, common research and teaching interests and existing faculty links are a prerequisite for the conclusion of an agreement with a partner university.

In Europe, the strategic focus of the University of Vienna's cooperation is on multilateral strategic partnership networks, such as the CENTRAL network (Eötvös Loránd University Budapest, Humboldt-Universität zu Berlin, Charles University Prague, University of Warsaw, University of Vienna) and Circle U., a European University Alliance with eight other research-intensive partner universities from across Europe (Aarhus University, Humboldt-Universität zu Berlin, King's College London, Université de Paris, University of Belgrade, University of Louvain, University of Oslo and University of Pisa).








Source: Intellectual Capital Report of the University of Vienna 2022, Indicator 1.C.1

The University of Vienna was more successful than ever in attracting R&D projects in 2022. This can be seen as proof of our researchers' increased efforts to acquire third-party funding, but also as the result of the appointment of numerous top researchers. The revenues from R&D projects climbed to a record level of EUR 107.5 million – an increase of EUR 16.2 million or 17.7% compared to 2021, see figure 13.



International co-publications

The strong international orientation of research at the University of Vienna is reflected in the number of international co-publications (see figure 14a and b). The number of international co-publications (Web of Science) remains high (2022: 73% International co- publications, constituting a top score in an international benchmark).

International Report 2023

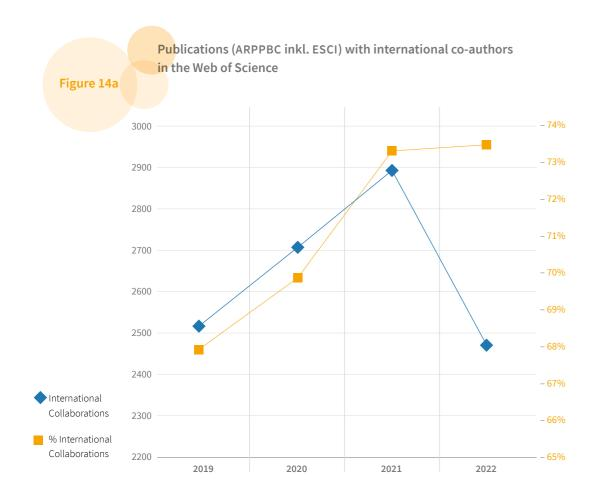


Figure 14b

Publications with international co-authors in the Web of Science

Publication Year	2018	2019	2020	2021	2022
Web of Science Documents	3,405	3,698	3,867	3,948	3,373
International Collaborations Total numbers	2,195	2,512	2,702	2,896	2,478
International Collaborations % of all collaborations	64%	68%	70%	73%	73%

Source: Web of Science Core Collection including the Emerging Sources Citation Index (ESCI) and InCites (analytical tool). Data retrieval July 2023.



IMPRINT

Publisher: University of Vienna Universitätsring 1 | 1010 Vienna | Austria univie.ac.at

Responsibility for the content: International Office international.univie.ac.at

Editorial Staff: International Office Barbara Good | Michaela Fiska | Daniel Haag | Sabrina Karahodzic

Contributors: International Office Michaela Fiska | Daniel Haag | Sabrina Karahodzic | Janna Kazim | Karin Krall | Viki Menczel | Franz Stefan Michalke

Others: Lorenz Platzgummer, Reporting and Analysis | Ingrid Purner, Teaching Affairs and Student Services, Administration of Studies and Data Management | Manuel Forstner and Pablo Graf Ancochea, Library and Archive Services, Bibliometrics and Publication Strategies | Lisette Schmidt and Christian Kolowrat, Center for Doctoral Studies | Lisa Hellmann, Postgraduate Center

Graphic Design: Nele Steinborn

Photos (Cover): derknopfdruecker.com;

further photocredits stated on respective pages

Reporting Period: academic year 2022/23 (unless stated otherwise)

© Vienna, November 2023

